
BUFFALO FLUFFALO and PUFFALO Storytime Activities

ABOUT THE BOOK

From national bestseller and Emmynominated comedy writer Bess Kalb comes this hilarious tale featuring the surly Buffalo Fluffalo and introducing his new sibling, Puffalo. Illustrated by the talented Erin Kraan, readers will delight in the loving message about the joy of discovering that the yelly, smelly, squiggly, and short new sibling might be a tiny bit cute.

RANDOM HOUSE



CO25 by Erin Kraan

Visit **RHCBTeachersLibrarians.com**, your online destination for all the resources you need for your classroom or library!

Random House Children's Books • School & Library Marketing • 1745 Broadway • New York, NY 10019

Follow Us on Social RHCB @RHCBTeachersLibrarians

Discussion Questions for Before and After Reading BUFFALO FLUFFALO PUFFALO

BEFORE STARTING THE STORY

What do you think it means to have a new sibling or friend in your life, and how might that change your daily routine?

AFTER THE STORY

How did Buffalo Fluffalo's feelings about Puffalo change throughout the story, and what does that teach us about accepting others?




BUFFALO FRIENDSHIP CARDS

Cut out the friendship card below. Write heartfelt message to celebrate your friendships or new siblings.



RANDOM HOUSE CHILDREN'S BOOKS



Visit **RHCBTeachersLibrarians.com**, your online destination for all the resources you need for your classroom or library!




MAKE YOUR OWN BUFFALO FACE

INSTRUCTIONS:

- To create your own buffalo, color the pieces on this page. Use whatever color you want for the face, eyes, nose, and horns.
- Ask an adult to help you cut out the pieces.
- Glue the horns to the rounded part of the semicircle.
- Glue the snout to the space in between the two little circles which will be the eyes.
- **Optional:** You can even add yarn, glitter, or whatever else you want to add to your buffalo.





Art © 2025 by Erin Kraan



Visit **RHCBTeachersLibrarians.com**, your online destination for all the resources you need for your classroom or library!

@RHCBTeachersLibrarians

